

# SRA Diversity Data Summary

2021 submission

## Howard Kennedy - SRA Diversity reporting 2021


We publish our diversity statistics every two years in line with the requirements of the Solicitors Regulatory Authority.

## Diversity & Inclusion at Howard Kennedy

We are committed to building a diverse workforce and an inclusive culture where our people can be themselves when they come to work. It's part of our core values as a firm.


Respect and inclusion in the workplace are about valuing everyone in the organisation as an individual. It's vital to have an inclusive environment where everyone feels able to participate and achieve their potential.

At Howard Kennedy we aim to live by our values **Talk Straight | Think Smart | Be Yourself** which encourage an open and honest working environment. There are various firmwide initiatives in place to enable us to build a diverse and inclusive culture. A place where employees are **respected**, **part of a team**, **empowered to make change and able to access fair career progression**.



#### Notes:

- Data collected 15 July 2021
- Data represents a response rate of 86%
- Data includes information provided by individuals
- All questions are voluntary, so participation rates vary
- All figures are presented as percentages rounded to one decimal place
- 'Chartered Legal Executive (Fellow) / CILEx Practitioner' and 'Patent or Trade Mark Attorney' data included in 'Solicitor' role category
- 'Business Services' role category includes 'Role directly supporting a fee earner', 'Managerial role' and IT/HR/other corporate services role'




74% of Solicitor respondents idenitfy as female.

24% of Partner respondents identify as female.

5% of respondents' gender identity is not the same as at birth.

Data declared by 86% of our people, and represents an even split between fee earners and nonfee earners.



3% of all respondents identify as gay, lesbian or bisexual.





11% of respondents identify as Asian/Asian British.

3.6% of respondents identify as Black/Black British.


2.6% of respondents identify as Mixed/Multiple ethnicities.

1.0% of respondents identify as another ethnic group.

78.8% of respondents identify as white.



66% of all respondents attended state schools.

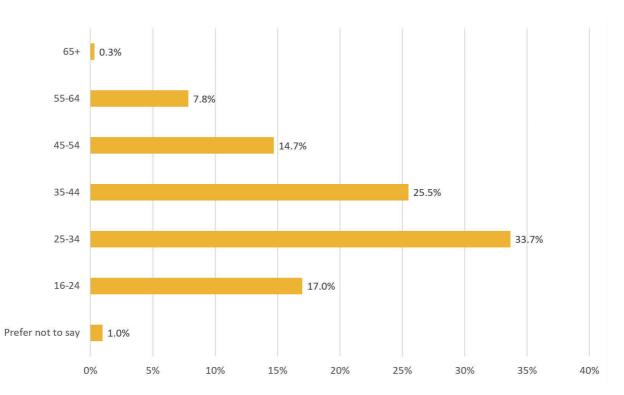


## Our results

#### Role in firm

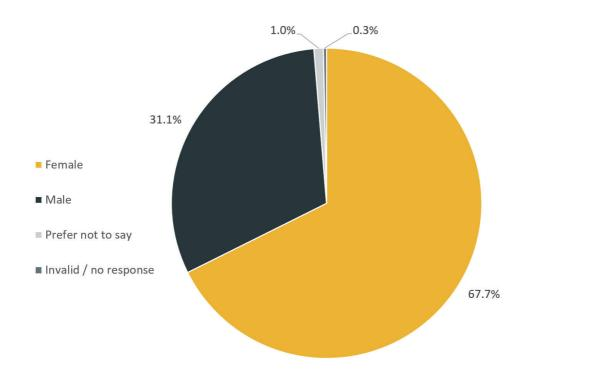
Partner	Solicitor	Other fee earning role	Business Services	Prefer not to say
12.4%	27.8%	11.4%	44.4%	3.9%

#### Age profile



## Gender

#### All respondents



#### Male

Partner	Solicitor	Other fee earning role	Business Services	Prefer not to say	All Respondents	
71.1%	23.7%	25.7%	24.3%	41.7%	31.1%	

#### Female

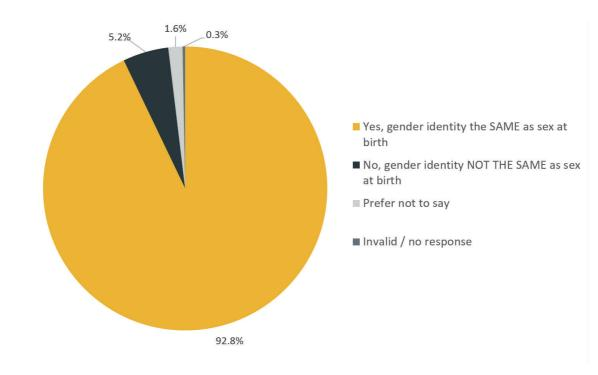
Partner	Solicitor	Other fee earning role	Business Services	Prefer not to say	All Respondents
23.7%	74.1%	74.3%	75.7%	50.0%	67.7%

Remaining % for each role is Prefer not to say, or Invalid/No response.

No responses were recorded in the 'Other' category.

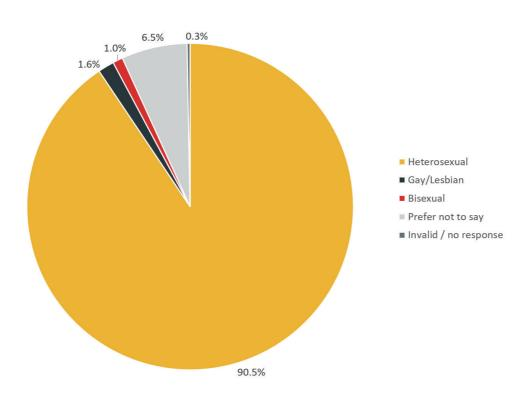
## Gender identity

#### All respondents



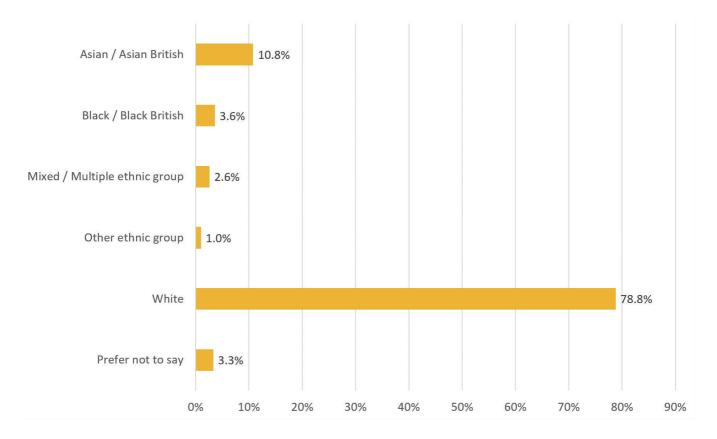
## Sexual orientation

#### All respondents



## Ethnicity

#### All respondents



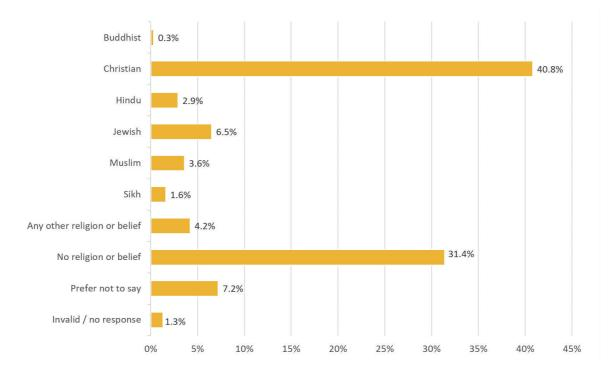
### By role

	Asian / Asian British	Black / Black British	Mixed / Multiple ethnicity	Other ethnic group	White
Partner	5.2%	0.0%	0.0%	0.0%	84.2%
Solicitor	15.2%	2.4%	1.2%	0.0%	76.5%
Other fee earning role	11.4%	0.0%	5.7%	2.9%	77.1%
Business Services	9.6%	6.6%	2.9%	1.5%	79.4%
Prefer not to say	8.3%	0.0%	8.3%	0.0%	75.0%
All respondents 10.8% 3.6%		2.6%	1.0%	78.8%	

Remaining percentage for each role is Prefer not to Say.

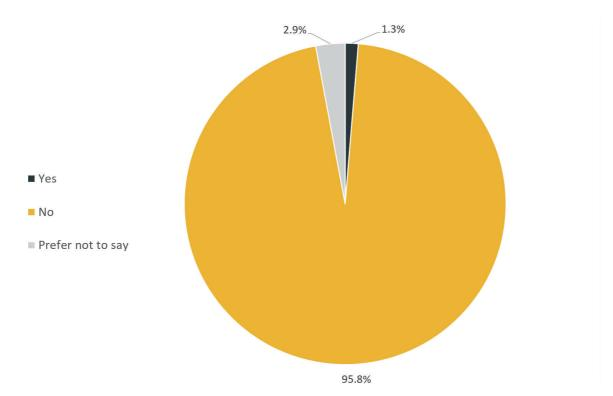
## Religion

#### All respondents



Disability

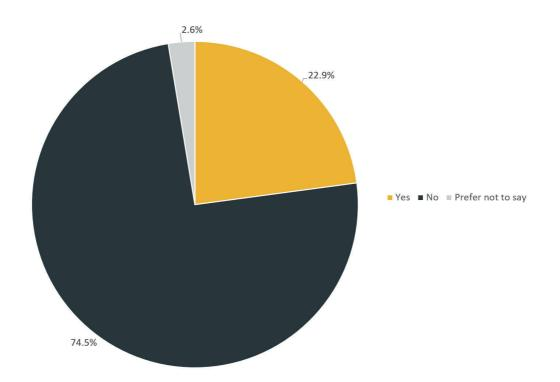
All respondents



## Caring responsibilities

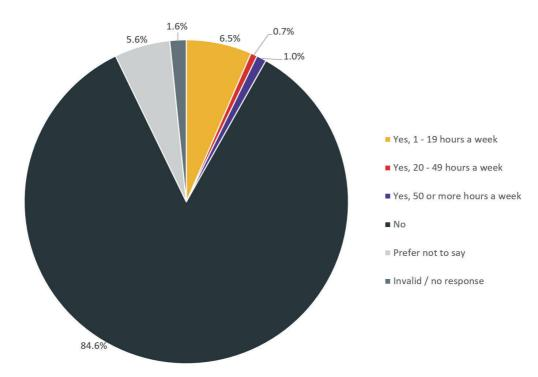
#### All respondents

Primary carer for a child under 18



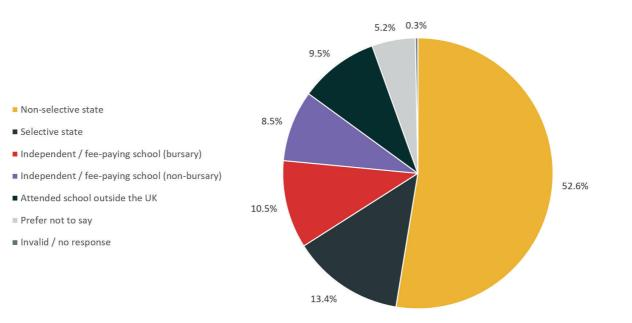
#### All respondents

Time spent providing unpaid care for those with long term physical or mental ill health caused by disability or age



## Social mobility

#### All respondents School type



#### By role

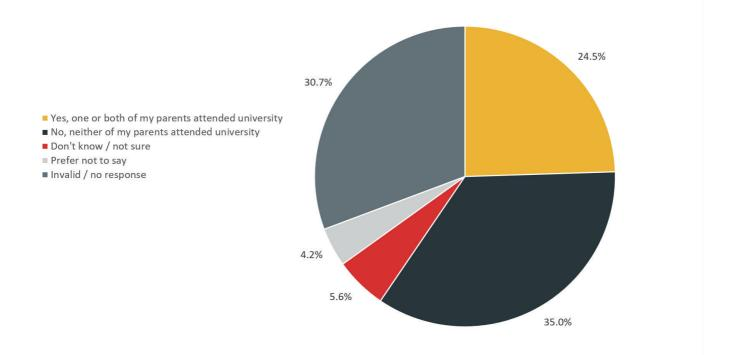
	Non-Selective state	Selective state	Independent / fee-paying school (bursary)	Independent / fee-paying school (non-bursary)	Attended school outside the UK
Partner	36.8%	10.5%	26.3%	10.5%	2.6%
Solicitor	43.5%	17.6%	11.8%	11.8%	8.2%
Other fee earning role	42.9%	11.0%	11.4%	11.4%	14.3%
Business Services	64.7%	10.5%	5.1%	5.9%	11.8%
Prefer not to say	58.3%	16.7%	8.3%	0.0%	0.0%
All respondents	52.6%	13.4%	10.5%	8.5%	9.5%

Remaining percentage for each role is Prefer not to Say.

## Social mobility

#### All respondents

First generation university attendance



#### By role

	One or both parents attended university	Neither parents attended university	Don't know / not sure	Prefer not to say
Partner	34.2%	15.8%	2.6%	2.6%
Solicitor	23.5%	38.8%	3.5%	4.7%
Other fee earner	42.9%	28.6%	0.0%	5.7%
Business Services	19.1%	39.7%	8.8%	2.9%
Prefer not to say	8.3%	33.3%	8.3%	16.7%
All respondents	24.5%	35.0%	5.6%	4.2%

## HOWARD KENNEDY

No.1 London Bridge London SE1 9BG

 T: +44 (0)20 3755 6000
 DX 144370 Southwark 4

 F: +44 (0)20 3650 7000
 www.howardkennedy.com

The content of this document does not cons tute legal advice and is provided for general purposes only. If you require more informa on on our legal services, please visit howardkennedy.com. Howard Kennedy LLP (registered in England and WalesOC361417) is authorised and regulated by the Solicitors Regula on Authority (number 557188). Our registered office is at No.1 London Bridge London SE1 9BG.